


Cleveland Clinic

Welcome to Cleveland Clinic, and thank you for taking the Acoustiguide audio art tour.

This tour, available in English, Spanish, and Arabic, allows you to learn more about Cleveland Clinic's art collection at your own pace. The tour includes an introduction and 35 highlights of intriguing artworks.

The audio art tour offers about one hour of recorded information and is designed to give you maximum flexibility. You can listen to as much or as little as you like. Take the tour in any order, for any length of time. You can choose your own route or take the curators' suggested route. The suggested route measures about a half mile.

We hope the Acoustiguide audio art tour enhances your experience at Cleveland Clinic. If you have questions about the art, please contact the Art Program at 216.448.0232.




Sponsored by the Cleveland Clinic Art Program and supported by a generous gift from Lauretta Dennis. This audio tour is produced by Acoustiguide in conjunction with the Art Program, Arts & Medicine Institute



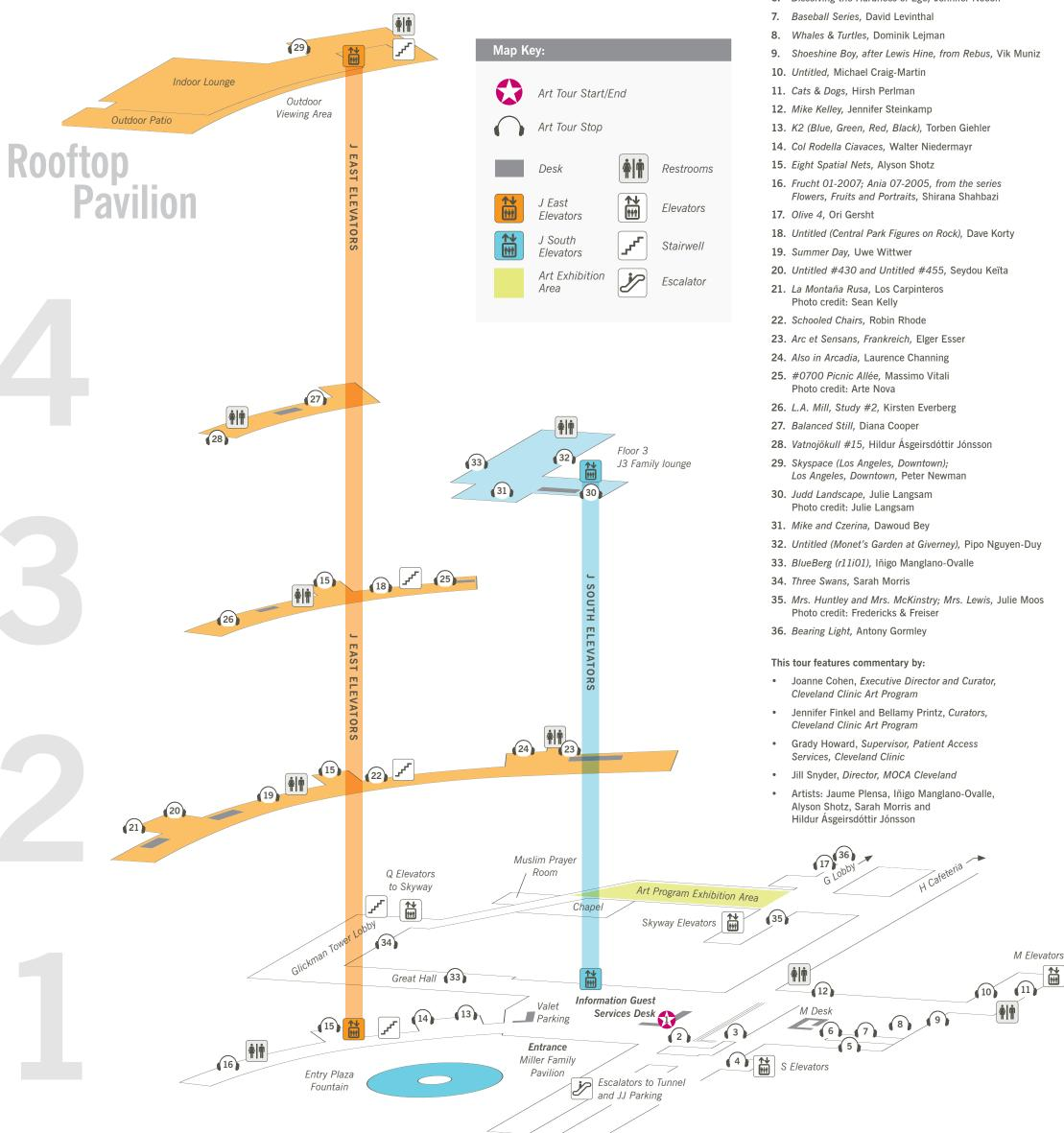








AROUR



How to Operate the Acoustiguide:

- 1. Select language: English, Spanish, Arabic
- 2. Look for Audio Icon next to Artwork
- 3. Enter Artwork Number
- 4. Press Play
- 5. Hold Acoustiguide to your ear
- * Press 411 to listen to instructions

Remember to return your wand to the Information Guest Services Desk





Euclid Avenue

Stop List:

- 1. Introduction, Delos M. Cosgrove, MD, CEO and President, Cleveland Clinic
- 2. Cleveland Soul, Jaume Plensa Photo credit: Thom Sivo Photography
- 3. Whispering, Jaume Plensa
- 4. Art is for the Spirit, Jonathan Borofsky Photo credit: Gemini G.E.L.
- 5. Evolution, Revolution, Resolution, Nam June Paik
- 6. Dissolving the Hardness of Ego, Jennifer Nocon

- Curators' Suggested Route:
- Start Introduction near (2) Cleveland Soul by Jaume Plensa, then view (2) through (16) on floor 1.
- Take the J East Elevators to floors 2, 3, 4 and Rooftop to view (18) through (29). (Note that Rooftop closes daily at 7 pm.)
- Return to floor 1 and take the J South Elevators to floor 3, J3 Family Lounge, to view (30) through (33).
- Return to floor 1 to view (33) in the Great Hall and (34) in the Glickman Tower lobby.
- Continue past the Q Elevators and visit the Art Program
 Exhibition Area and stops (17), (35) and (36) near
 the G Lobby.
- Follow the signs back to the J Building and return the wand to Information Guest Services.